2/22/23, 11:03 AM



The new releases for the third quarter of 2022 are here!

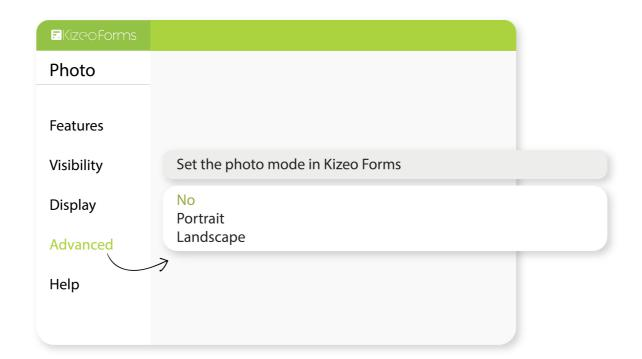
### Top new releases of the 3rd quarter!

Photo field • Search filter• Integrations • Drafts


Check out our video

1 | New features in the photo field 📷

Force capture in portrait or landscape mode



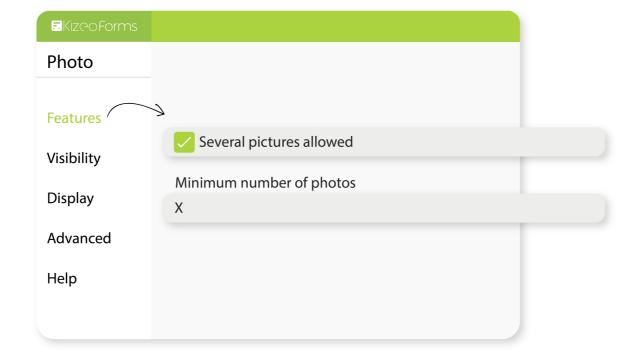
Enforce the **orientation of a photo** in **portrait or landscape mode** on the Kizeo Forms camera in the mobile application.



The mobile user will receive a message indicating the mode to be used.

Check out the tutorial

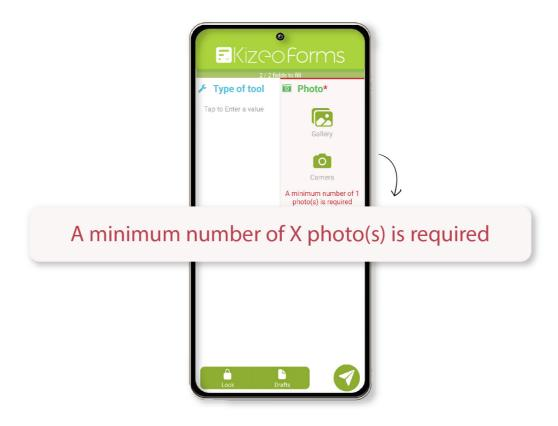
Choose the minimum or maximum number of photos to insert



2/22/23, 11:03 AM

↑ The new releases for the third quarter of 2022 are here!

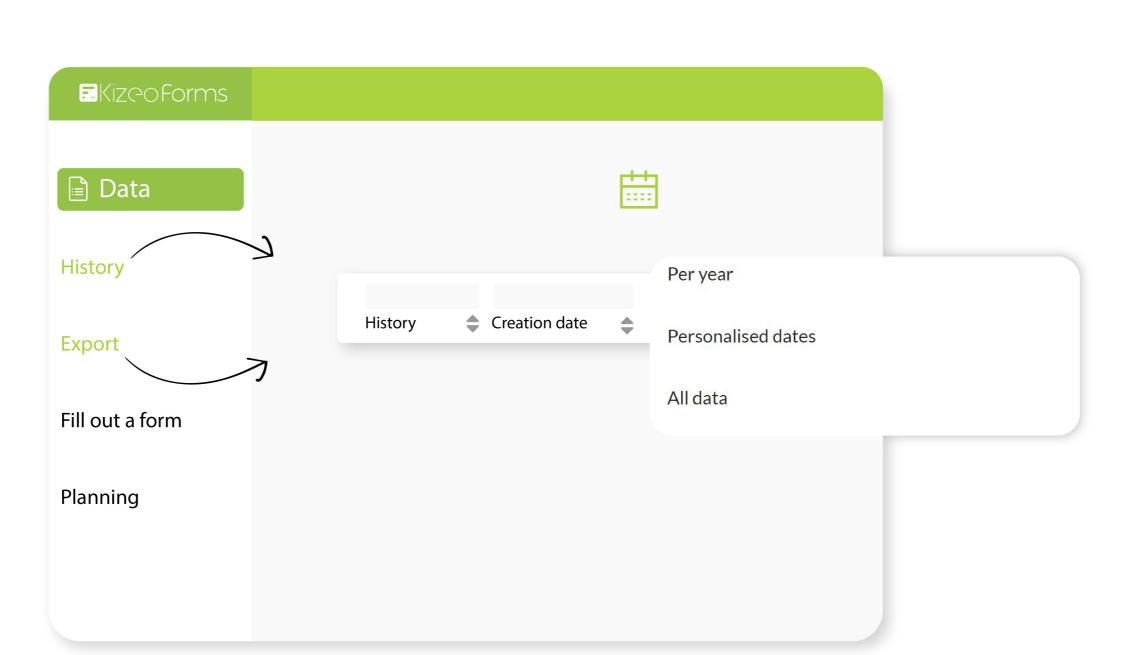
Choose the minimum and maximum number of photos to insert in a multiple photo field.



The mobile user will receive a **message** indicating the **number of photos to be inserted** in the field.

Check out the tutorial

#### 2 | New search filter in the History and Export menus 🔎

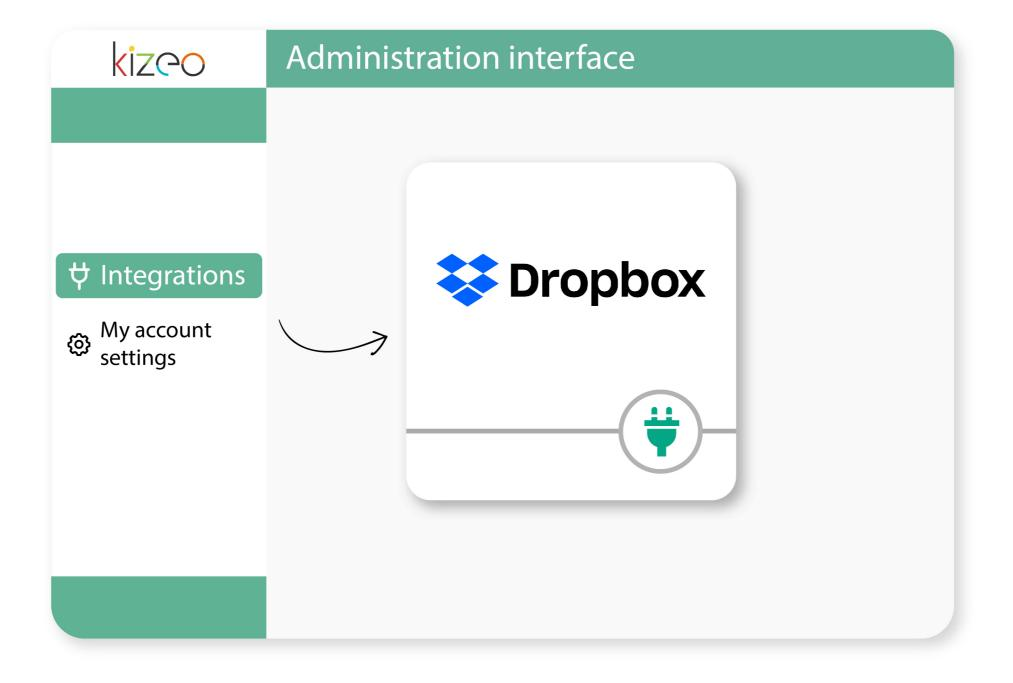


In the 'History' and 'Export' menus, it is now possible to search for all data using the 'All data" filter'.

Save time in handling your data!

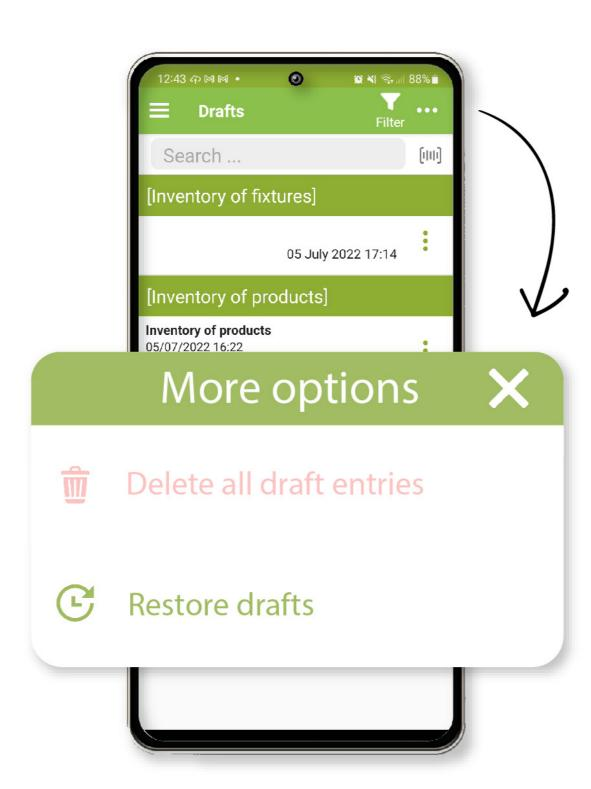
Watch our video

3 |Integrations on the administration interface =



You can now log in to your **Dropbox** account directly from the **administration interface**. All future integrations will be available under this section.

## 4 | Restoration of drafts | H



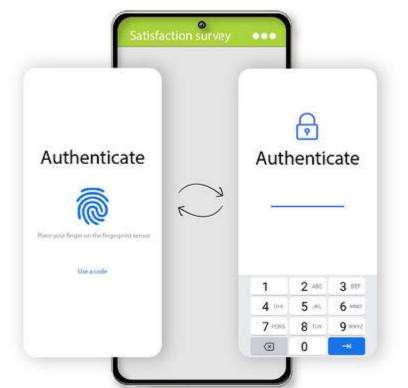
**Experiencing any problems** with your smartphone?

From the mobile application, it is now possible to **retrieve your drafts** that were saved within the last 90 days.

Fill in your data without any worries!

# Upcoming release | 'Restricted' mode for your data entries \*





Lock a device for a specific use to monitor the data on the device! This new restricted mode limits access to a specific form by only permitting data entries.

The advantages?

- Secure your work records and control access rights
- Increase your users' productivity and avoid data entry errors
- Offer your users a tailored experience

Get a sneak peek

#### **Bonus!** | Start the GPS route to the geolocated point •



After filling in the geolocation field, a green icon will appear on the right. Tap it to open the GPS application on your mobile device and start the route.



"I work throughout the year with our technical team to continually deliver developments, innovation and value for money in order to meet your expectations from our tool."

**Charles Leconte - Product Owner at Kizeo** 

Test the new features!







Kizeo SAS, 55, Allée Camille Claudel, AVIGNON, Provence-Alpes-Côte d'Azur 84911, France

Unsubscribe Manage preferences